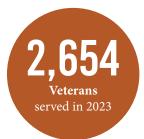


In 2023, MACV served 2,654 Veterans and 665 families with aid and support to overcome homelessness or address other underlying challenges.





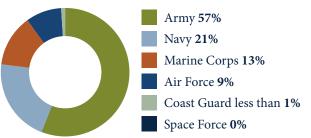


### **NEW VETERANS SERVED BY MONTH IN 2023**

January <b>287</b>	February <b>221</b>	March <b>275</b>	April <b>232</b>
May <b>227</b>	June <b>205</b>	July 188	August 187
September <b>186</b>	October <b>240</b>	November <b>220</b>	December <b>169</b>

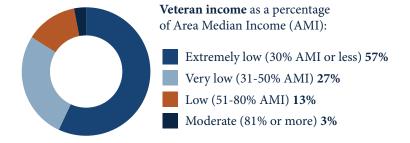
#### **VETERANS SERVED BY BRANCH**





# INCOME DEMOGRAPHICS





## CLIENT DEMOGRAPHICS





Female 13%

Transgender/non-binary 1%

Over the age of 55 **50%**Had a disability **68%** 

Had a criminal conviction 19%

#### **DIVERSE CLIENTS**



**32%** of MACV clients identify as the following:



Black, African American, or African 75%

American Indian, Alaska Native, or Indigenous 12%

Black, African American, or African; White 2%

American Indian, Alaska Native, or Indigenous; White 2%

Asian or Asian American 2% Hispanic/Latina/e/o 1% Multiracial 5%









